

## Features

- □ Surface mount devices
- Designed for use in motor, protecting against both over-current and over-temperature faults
- □ Special designs to meet customs' appropriate applications
- Available in lead-free version



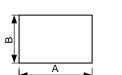
SEL US

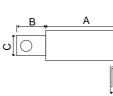
- □ Recognition: UL,CSA,TUV is pending
  - LA series

Surface mount devices

## **Product Dimensions**

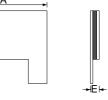
Part	А	В	С	D	Е	F	G		Fig
number	Тур.	iig							
LA-103	9.50	7.00	1.50						1
LA-104	18	6	4.1	6.2	5.5	10.3	4.2	2.5	2
LA-108	18	6	4.1	6.2	5.0				3







m



**NOTES:** Alternative electrical and mechanical parameters are possible. Devices would be specially designed to meet customers' different requirements in applications.

## **Electrical Characteristics**

Part	T <sub>tr</sub>	ip	T <sub>tr</sub>	ip	V <sub>max</sub>	I <sub>max</sub>	R <sub>min</sub>	R <sub>max</sub>
number	Current(A)	Time(S)	Current(A)	Time(S)	(V)	(A)	()	()
LA-103	3.70	30.0	2.70	180.0	15	100	0.08	0.16
LA-104	35	5			15	50	0.005	0.015
LA-108	16	20			30	40	0.013	0.020

 $V_{max}$ =Maximum voltage device can withstand without damage at rated current.

I<sub>max</sub>=Maximum fault current device can withstand without damage at rated voltage.

T<sub>trip</sub>=Maximum time to trip(s) at assigned current.

R<sub>min</sub>=Minimum device resistance at 25 prior to tripping.

R<sub>max</sub>=Maximum device resistance at 25 prior to tripping.

## **Test Procedures And Requirements**

Test	Test Conditions	Accept/Reject Criteria		
Resistance	In still air @ 25	R <sub>min</sub> R R <sub>max</sub>		
Time to Trip	Specified current, V <sub>max</sub> , 25	T maximum Time to Trip		
Hold Current	30min, at I <sub>H</sub>	No trip		
Trip Cycle Life	V <sub>max</sub> , I <sub>max</sub> , 100cycles	No arcing or burning		
Trip Endurance	V <sub>max</sub> , 24hours	No arcing or burning		

Bulk Packaging,500pcs per bag